Q4 Domestic Tracker


NWG 26/11/21





Contents

Introduction	3
NPS	4-8
Overall satisfaction	9-15
Company suggestions and preferences	16-19
Brand values	20-24
Information and services	25-27
Priority services	28-31
Progress and targets	32-37



Introduction

Aim: To measure satisfaction with and perceptions of customers in NWG's regions and their water (and sewerage) service

On-going research programme among household customers, to monitor satisfaction with and perceptions of their water (and sewerage) service

Carried out by phone - 500 interviews per quarter

Sample provided by NWG and TPS-screened before use

Quotas set to achieve: 316 NW, 184 ESW

Gender and age to match the homeowner population

Fieldwork dates: 14th October – 9th November 2021

Average interview length: 15 min

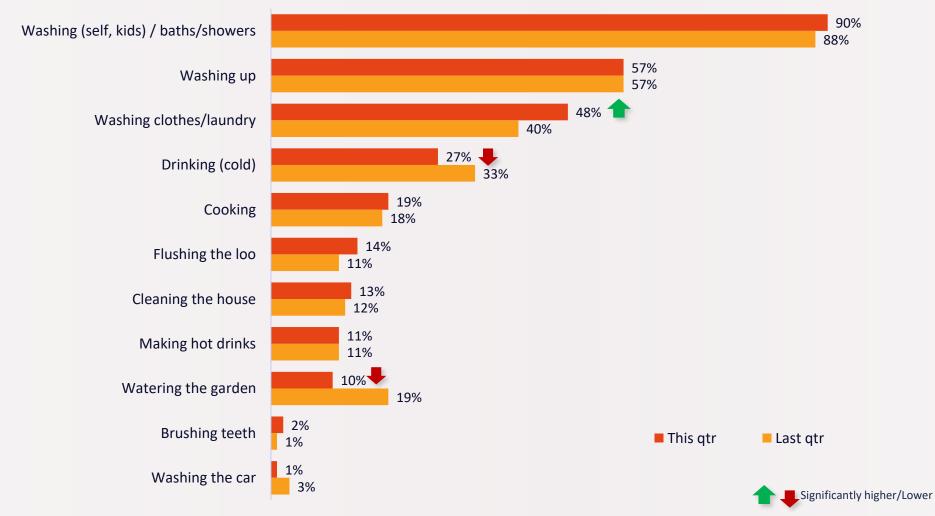
Location	Interviews
North	316
Essex	184
TOTAL	500

Covering this wave:

- Likelihood to recommend, with reasons
- Overall satisfaction and satisfaction with value for money
- Satisfaction with specific aspects of the service, what the company does well and suggestions for improvement
- Contact and preferences for contact channels
- Trust and other brand values measures
- Awareness and usage of support services



First 3 things that come to mind, when thinking about using water at home



NPS since this quarter last year





Top reasons for NPS scores this wave

Promoters (scores of 9-10) - 295 customers

- No problems (62%)
- Good customer service (14%)
- No supply problems (12%)
- Been with them for years (9%)
- Good experience/happy with them (8%)
- Informed of/alerted to issues (7%)
- Good value/fair price (7%)
- Helpful (6%)
- Quick response/resolution (6%)
- Good company/do a good job (6%)
- Good water quality (6%)
- Good communication/updates (5%)
- Good billing system (4%)
- Reliable/trustworthy (4%)
- Efficient (3%)
- Responsive to issues (3%)
- Handled well always deal with issues (3%)
- Easy to contact (2%)
- Informative/answer questions (2%)

Passives (scores of 7-8) – 113 customers

- No problems (53%)
- Good customer service (6%)
- Helpful (6%)
- No supply problems (6%)
- Informed of/alerted to issues (6%)
- Been with them for years (5%)
- Good experience/happy with them (5%)
- Expensive (5%)
- Poor water quality (5%)
- OK/fine/satisfied (4%)
- Good communication/updates (4%)
- Good company/do a good job (4%)
- Handled well/always deal with issues (3%)
- Poor experience with them (3%)
- Nothing to compare against/no choice/had no real dealings with them (23%)

Detractors (scores of 0-6) – 58 customers

- Neutral/indifferent (14%)
- Expensive (10%)
- Poor water quality (9%)
- Poor experience with them (9%)
- No supply problems (7%)
- No problems (7%)
- Lots of leaks/not maintaining pipes/sewers (5%)
- Don't recommend (5%)
- OK/fine/satisfied (5%)
- Prefer one bill for both services (3%)
- Don't take responsibility (3%)
- Nothing to compare against/no choice/had no real dealings with them (41%)

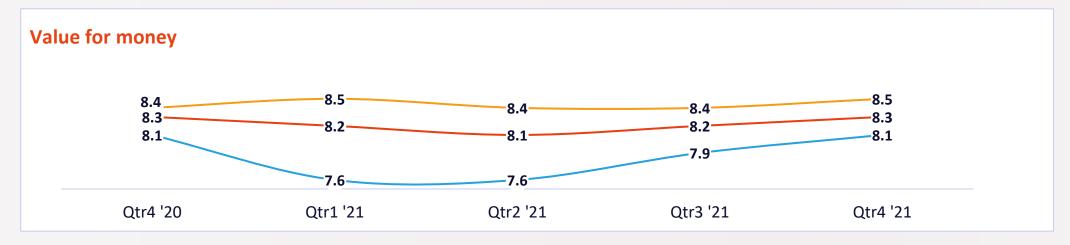
Top improvements to give a higher score

Non-Promoters (scores of 0-8) -171 customers

- Any improvement mentioned (56%)
- Reduce cost (22%)
- Improve water quality/taste/smell (9%)
- Improve water pressure (3%)
- Better ongoing maintenance of sewers/pipes (3%)
- Clearer/transparency/information on pricing structures (3%)
- One bill for water/sewerage (2%)
- Easier to understand bills (2%)
- More accurate bills/fewer estimated bills (1%)
- More environmentally friendly (1%)
- Easier to contact (1%)

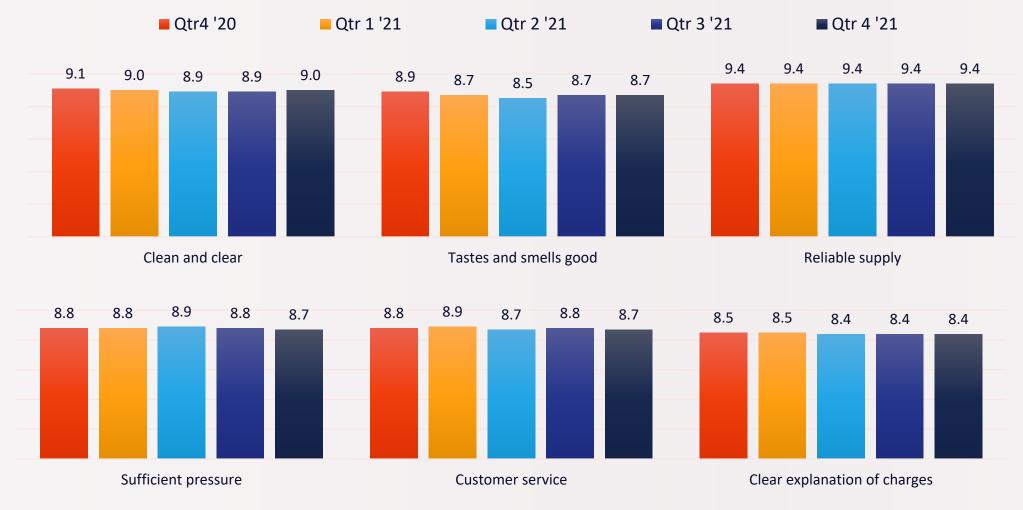


Overall satisfaction and with Value for Money, since this quarter last year





Service satisfaction 1 (NWG)





Service satisfaction 1 (by region)

Clean and clear	Qtr4 '20	Qtr1 '21	Qtr2 '21	Qtr3 '21	Qtr4 '21	
NW	9.2	9.1	9.1	9.1	9.2	
ESW	9.0	8.7	8.6	8.7	8.8	
Tastes and smells good	Qtr4 '20	Qtr1 '21	Qtr2 '21	Qtr3 '21	Qtr4 '21	
NW	9.0	8.8	8.7	8.8	8.8	
ESW	8.7	8.6	8.1	8.4	8.4	
Reliable supply	Qtr4 '20	Qtr1 '21	Qtr2 '21	Qtr3 '21	Qtr4 '21	
NW	9.5	9.5	9.4	9.4	9.5	
ESW	9.3	9.2	9.2	9.3	9.3	

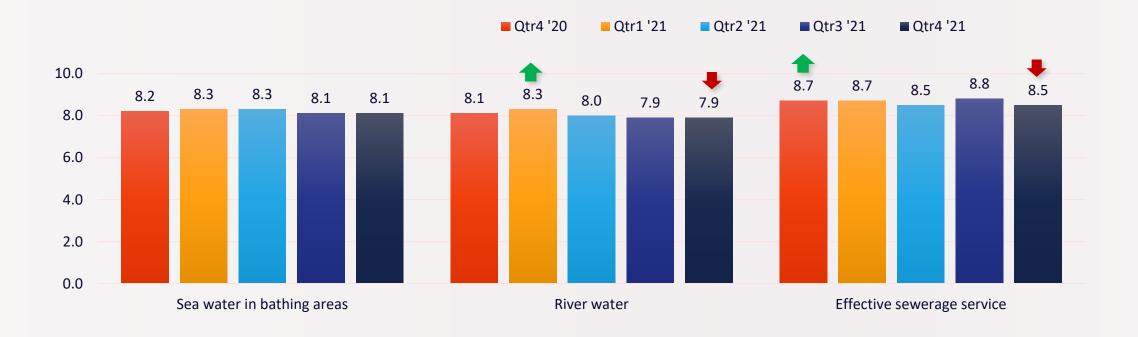


Service satisfaction 1 (by region)

Sufficient pressure	Qtr4 '20	Qtr1 '21	Qtr2 '21	Qtr3 '21	Qtr4 '21
NW	9.0	8.9	9.0	8.9	8.9
ESW	8.6	8.5	8.6	8.6	8.4
Customer service	Qtr4 '20	Qtr1 '21	Qtr2 '21	Qtr3 '21	Qtr4 '21
NW	8.9	9.1	8.9	8.9	8.7
ESW	8.6	8.4	8.2	8.7	8.7
Clear explanation of charges	Qtr4 '20	Qtr1 '21	Qtr2 '21	Qtr3 '21	Qtr4 '21
NW	8.7	8.8	8.6	8.6	8.5
ESW	8.3	8.1	8.0	8.2	8.3



Service satisfaction 2 (NW)

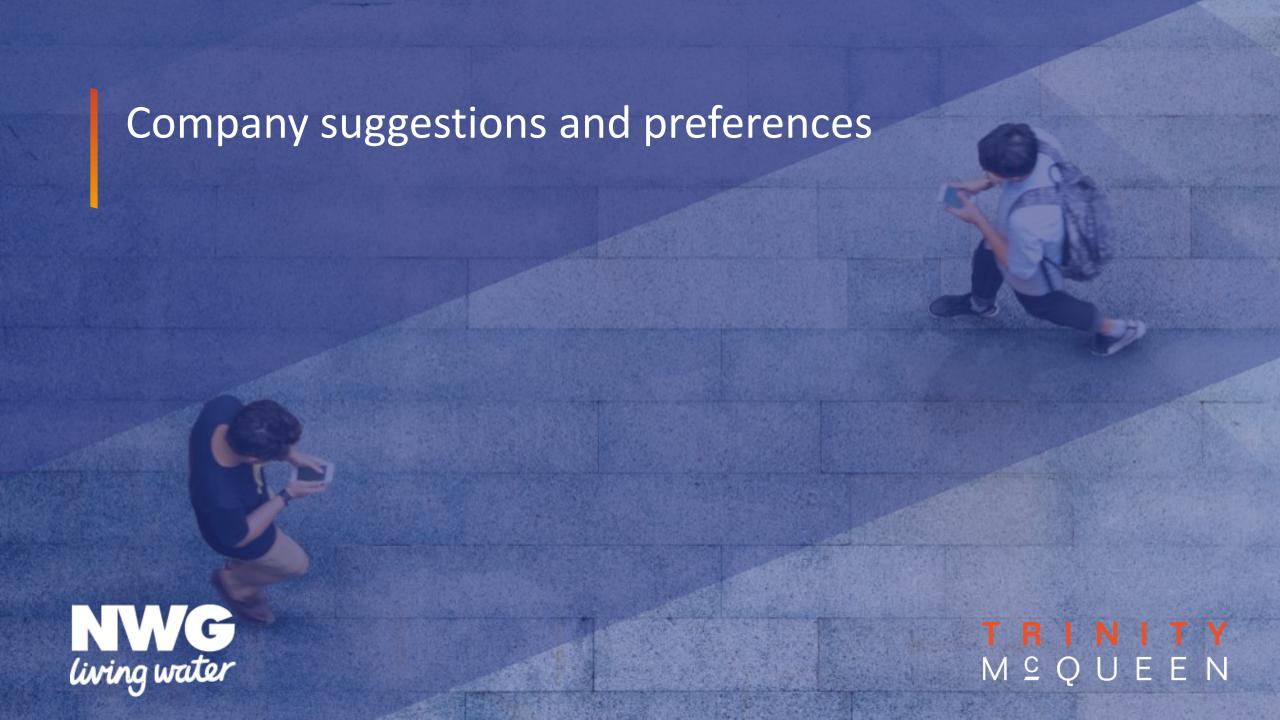




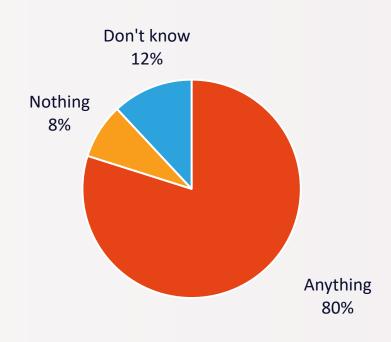
Top improvements required on service issues

Gave any low scores (0-6) - 167 customers

- Any improvements mentioned (78%)
- Improve quality/taste/smell of water (22%)
- Improve water pressure (14%)
- Better ongoing sewer/pipes maintenance (11%)
- More detail/clarity on charges (10%)
- Cleaner rivers (8%)
- Replace old infrastructure/improve capacity (6%)
- Reduce prices (4%)
- Transparency- bills/water quality (4%)
- More accurate bills/read meters more often (2%)
- Quicker resolution of issues/problems (2%)
- Easier to contact (2%)



What the company does well



All respondents - 500 customers

- Reliable supply of water (36%)
- Good quality water/tastes/smells good (13%)
- Respond quickly to issues/problems (9%)
- Never had any problem/never need to contact them (8%)
- Helpful/friendly/professional call centre staff (7%)
- Good customer service (7%)
- Keep customers informed of progress on issues raised (6%)
- Notify customers if there are going to be works (4%)
- Easy to contact (3%)
- Repair leaks quickly (3%)
- Timely/accurate bills (2%)
- Fair prices (2%)
- Good frequent communication (2%)

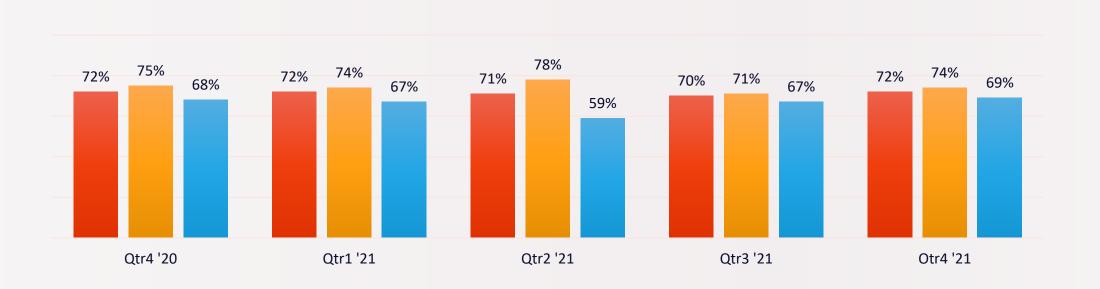
ESW

NWG

NW

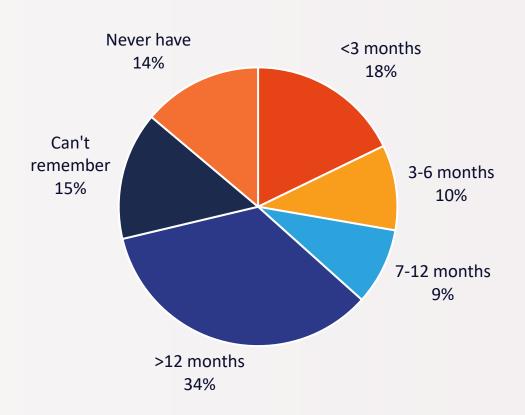
Tap water preference

Prefer to drink tap water

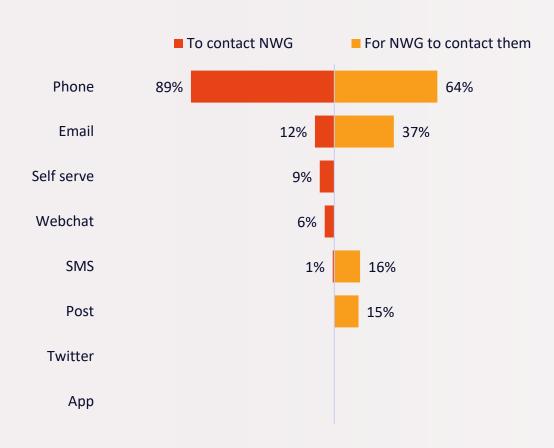


Contact

When last had contact with NWG



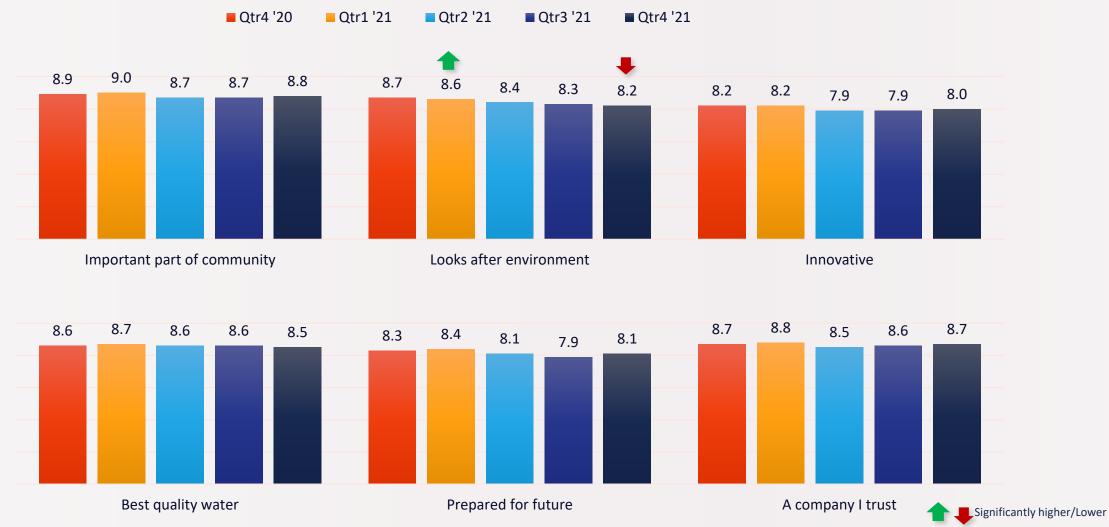
Preferred contact methods



Q9-11 When did you last have any contact with [Northumbrian Water / Essex & Suffolk Water], apart from receiving a bill? Q10 If you needed to contact [Northumbrian Water / Essex & Suffolk Water], which method would you tend to use, to get in touch with them? Q11 And if [Northumbrian Water / Essex & Suffolk Water] had a reason to contact you, which method would you prefer them to use? Base NWG (500)



Brand values (NWG)



Q12 Thinking now about your overall impressions of [Northumbrian Water / Essex & Suffolk Water], to what extent would you agree or disagree with the following statements? Please use a scale of 0 to 10, this time where 0 is strongly disagree and 10 is strongly agree. Base (500)

Brand values (by region)

Important part of community	Qtr4 '20	Qtr1 '21	Qtr2 '21	Qtr3 '21	Qtr4 '21
NW	9.1	9.1	8.9	8.8	9.0
ESW	8.6	8.9	8.4	8.5	8.6
Looks after environment	Qtr4 '20	Qtr1 '21	Qtr2 '21	Qtr3 '21	Qtr4 '21
NW	8.8	8.7	8.6	8.5	8.3
ESW	8.4	8.4	7.9	7.8	8.1
Innovative	Qtr4 '20	Qtr1 '21	Qtr2 '21	Qtr3 '21	Qtr4 '21
NW	8.3	8.5	8.2	8.1	7.9
ESW	8.0	7.6 🚚	7.5	7.6	8.0

Brand values (by region)

Best quality water	Qtr4 '20	Qtr1 '21	Qtr2 '21	Qtr3 '21	Qtr4 '21
NW	8.9	8.9	8.9	8.8	8.7
ESW	8.2	8.2	7.9	8.3	8.2
Prepared for future	Qtr4 '20	Qtr1 '21	Qtr2 '21	Qtr3 '21	Qtr4 '21
NW	8.5	8.6	8.4	8.1	8.2
ESW	8.1	8.1	7.6	7.6	7.9
A company I trust	Qtr4 '20	Qtr1 '21	Qtr2 '21	Qtr3 '21	Qtr4 '21
NW	8.9	9.0	8.8	8.7	8.8
ESW	8.5	8.3	8.0	8.4	8.6

Comments relating to trust score

All respondents - 500 customers

- Never had any problems 29%
- Reliable water supply 14%
- No reason not to trust them 13%
- Happy with them 10%
- Good customer service 9%
- Reliable/trustworthy 9%
- Good quality water 9%
- Never heard anything bad about them 6%
- Been with them a long time 6%
- Deal with issues/problems 5%
- Quick response/resolution 5%
- Good communication 4%
- Notify customers of any work 4%
- Do not know enough about them– 13%
- No other option/monopoly 3%

They are just there and if I rang they would deal with the problem so there's no reason not to trust them.

Just feel I can trust them, I've been in property 18 months, always had low water pressure, had leak, guy had put hose pipe under floor and he must have turned water pressure so it doesn't leak. They sorted it out and very helpful in that respect. They are always polite and very helpful very lucky we live in soft water area.

I think it's the one with the best reputation.

They are easy to work with.
They got back to me straight away when I contacted them and there was no hanging about and they resolved it in no time. They always send an annual letter asking if my circumstances have changed and if not I don't need to do anything. They trust me and I trust them.

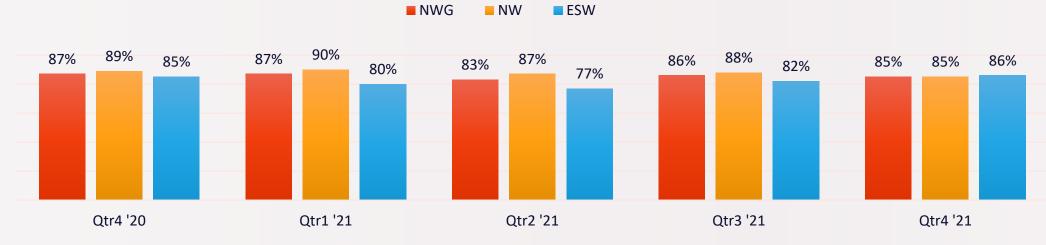
Never found any fault with them, always been upfront with everything.

Never had any issues in the six years that I have been here. I trust them.

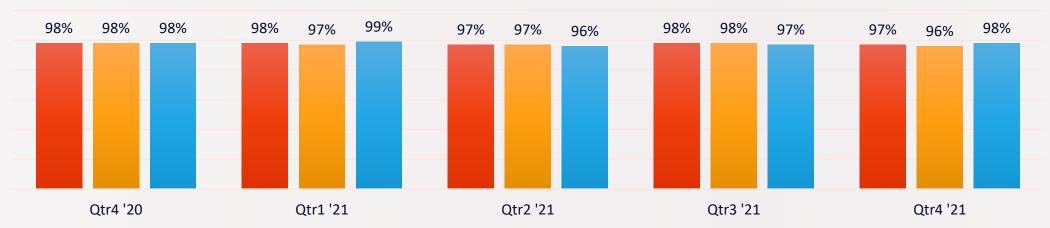


Information and service access

Received all information wanted, to feel informed



Services easy to access



15 customers think that services are not easy to access. Some examples:

It's down to customer service and getting in touch with them, I am fine if they ask me to put a meter reading in by the website. If an emergency I don't like waiting 20 minutes on the phone and getting charged local rates for the call.

They should have a better contact centre. In Covid time they had waiting time 20 minutes or so and it's not on, and it could be improved.

Because I'm not informed, if I have to go and look rather than be informed it isn't user friendly. The are not customer focused.

They are very slow to answer the phone. It costs a fortune on phone bills.

Q14b Why do you say that? Base (500)



Priority services (NWG)





Additional financial support



Q15 [Northumbrian Water / Essex & Suffolk Water] provide additional support services - such as large print or braille bills, passwords to check company callers are genuine - and also help customers who require a constant supply of water for health reasons. Were you aware that they provide these services? Q16 also provide additional financial support for customers struggling to afford their bills - such as reduced or discounted bills and payment plans, WaterSure, SupportPlus social tariff or SupportPlus arrears. Were you aware that they provide these services? Base (500)

Priority services (by region)

	Additional support services	Qtr4 '20	Qtr1 '21	Qtr2 '21	Qtr3 '21	Qtr4 '21
	Aware	50%	45%	49%	39% 🖶	47% 👚
NW	Subscribed	3%	3%	2%	4%	3%
1000	Additional financial support	Qtr4 '20	Qtr1 '21	Qtr2 '21	Qtr3 '21	Qtr4 '21
	Aware	32% 🖊	35%	39%	36%	41%
	Subscribed	4%	5%	10%	7%	7%
	Additional support services	Qtr4 '20	Qtr1 '21	Qtr2 '21	Qtr3 '21	Qtr4 '21
	Aware	43%	40%	46%	41%	47%
ESW	Subscribed	4%	2%	3%	1%	5%
	Additional financial support	Qtr4 '20	Qtr1 '21	Qtr2 '21	Qtr3 '21	Qtr4 '21
	Aware	36%	39%	39%	39%	42%
	Subscribed	10%	9%	9%	7%	10%



Q15 [Northumbrian Water / Essex & Suffolk Water] provide additional support services - such as large print or braille bills, passwords to check company callers are genuine - and also help customers who require a constant supply of water for health reasons. Were you aware that they provide these services? Q16 also provide additional financial support for customers struggling to afford their bills - such as reduced or discounted bills and payment plans, WaterSure, SupportPlus social tariff or SupportPlus arrears. Were you aware that they provide these services? Base NWG (500) NW(316) ESW (184)

Key headlines



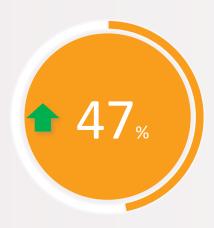
NPS this Quarter

NPS at an overall level has increased significantly.



NPS for ESW

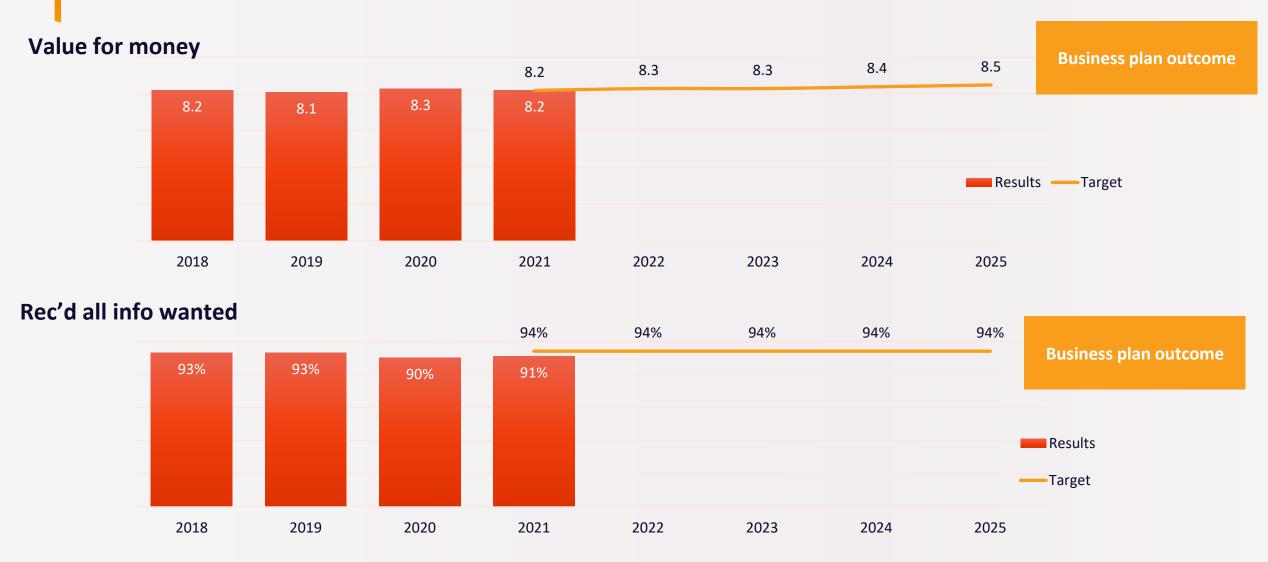
One measure has improved this quarter; NPS for ESW has seen a big improvement compared to Qtr3 and this time last year

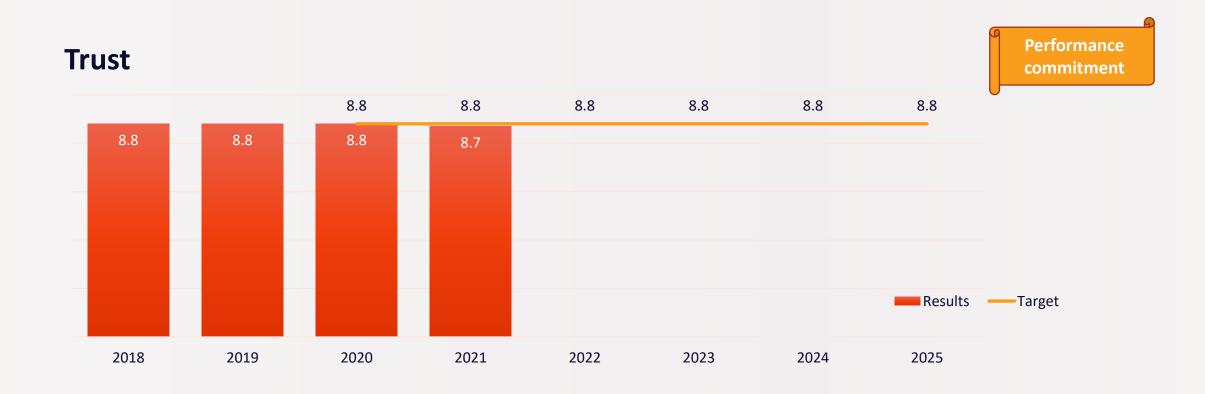


Awareness of priority services

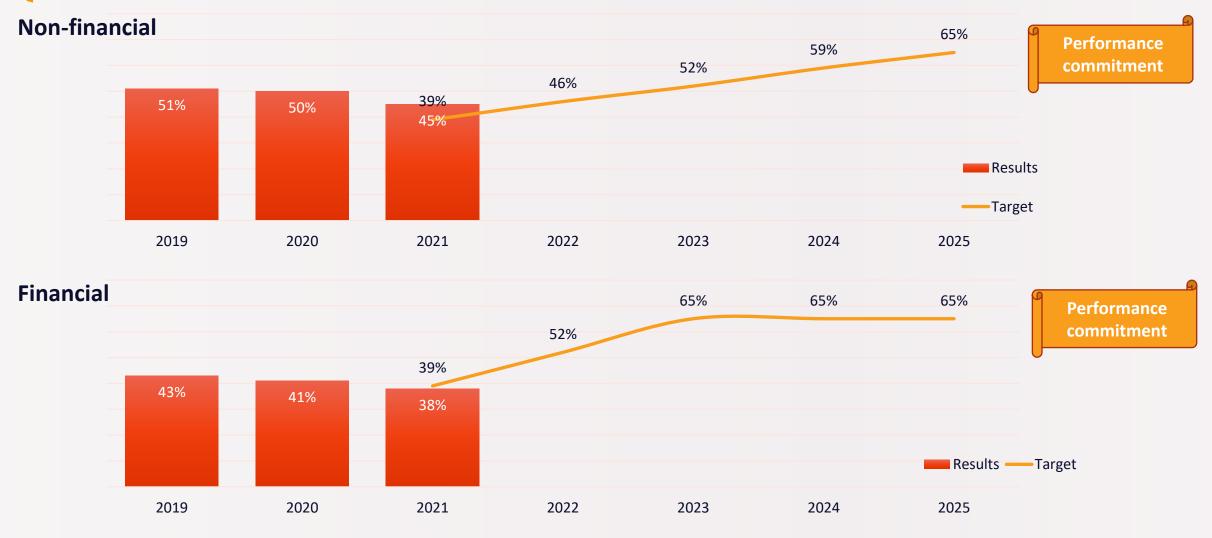
Awareness for additional support services have significantly gone up compared to Qtr3







Awareness of additional support



Would choose tap water over bottled

(excl. don't know/ no pref)

Ambitious goal

